ARCHITECTURAL HARDWARE

TABLE OF CONTENTS

	PAGE
Ashley Norton	2
Bouvet La Forge	3
Nobilus – Doors	5
Nobilus – Windows	9
Valli and Valli	12
Baldwin	14

ATTENTION:

- Specification and technical data are subject to change without notice.
- Numbers listed in parentheses ( ) are metric equivalents in millimeters rounded to the nearest whole number.

PARTS

When ordering replacement parts specify:

1. profile number;
2. size – (call number or length);
3. finish.

ILLUSTRATION *NOT TO SCALE*	DESCRIPTION	Oper./ Color	PART NO.
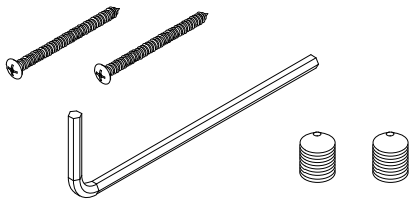	**AN Thru Bolts, Door Kit** *Includes:* *2–Set screws* *2–Thru bolt* *1–Allen wrench*		
	1 3/4″ Door SN PVD / BS PVD – 60mm ORBZ / DKSBZ PVD – 55mm	SN PVD BS PVD ORBZ	10150101 10150102 10150104
	2 1/4″ Door SN PVD / BS PVD – 70mm ORBZ / DKSBZ PVD – 65mm	SN PVD BS PVD ORBZ	10150181 10150182 10150183
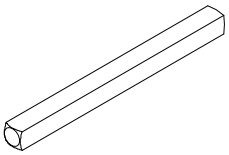	**AN 8mm Spindle**		
	1 3/4″ Door		10150185
	2 1/4″ Door		10150107
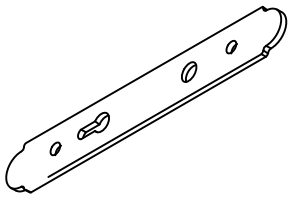	**AN Escutcheon Plate Gasket**		
		ARCH RECT SLIDING	10150108 10150110 10150186
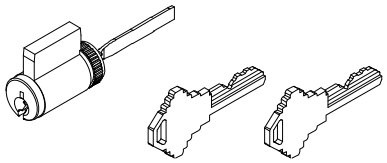	**AN Schlage C Cylinder Brass and Tail Piece**		
	1 3/4″ Door (1 3/4″ tail piece)		10150109
	2 1/4″ Door (2 1/4″ tail piece)		10150187
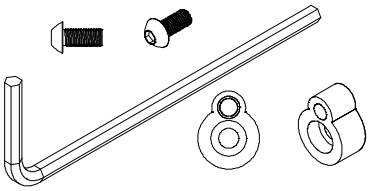	**AN Sliding French Dummy Handle Offset Cams (pair)** *Includes:* *2 – Offset cams* *2 – 1/2″ cam screws* *1 – Allen wrench*		10150184
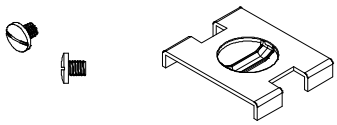	**AN SD Dummy Handle Adaptor Swinging French** *No longer used after January 2007*		10150188
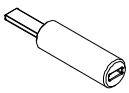	**Tail Piece Adaptor – Interior Shades** Sliding French Door		11800171

PARTS

When ordering replacement parts specify:

1. profile number;
2. size – (call number or length);
3. finish.

ILLUSTRATION *NOT TO SCALE*	DESCRIPTION	Oper./ Color	PART NO.
Order 2 per handle 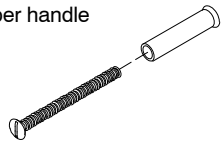	**BVT Sexbolt (Non–Slotted Female)** (exterior and interior) for 1 3/4″ door EP (12) (9671.30.12) Exterior 25mm Interior 45mm	European Pewter	10150111
	BVT Sexbolt (Non–Slotted Female) (exterior and interior) for 1 3/4″ door SB (07) (9671.30.07) Exterior 25mm Interior 45mm	Satin Black	10150112
	BVT Sexbolt (Non–Slotted Female) (exterior 25mm and interior 60mm) For 2 1/4″ door EP (12) (9581.60.12) SB (07) (9581.60.07)	European Pewter Satin Black	10150189 10150190
	BVT Set Screw No FIN (9696.00.00)		10150113
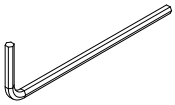	**BVT Allen Wrench** (9597.00.00)		10150114
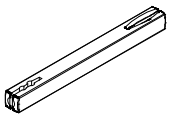	**BVT Straight Spindle** For 1 3/4″ Door Spindle length 90mm (9696.70.00)		10150115
	BVT 8mm Spindle For 2 1/4″ Door Spindle Length: 110mm (9696.10.00)		10150193
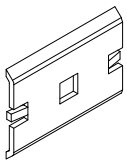	**BVT Full Dummy Mount 8mm** (9693.08.00)		10150116
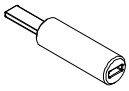	**Tail Piece Adaptor – Interior Shades** Sliding French Door		11800171

PARTS

ILLUSTRATION *NOT TO SCALE*	DESCRIPTION	Oper./ Color	PART NO.
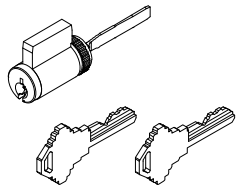	**BVT Schlage C Cylinder with Tail Piece and 2 Keys** Item 73070300 1 3/4″ Door (31mm tail piece) Item 73080300 2 1/4″ Door (43mm tail piece)	 SC SC	 10150118 10150195
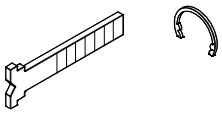	**BVT Tail Piece and Retaining Clip for Active Panel Non–Keyed** 25mm, 7302.03.00 1 3/4″ Door 30mm, 7303.03.00 2 1/4″ Door		 10150119 10150196
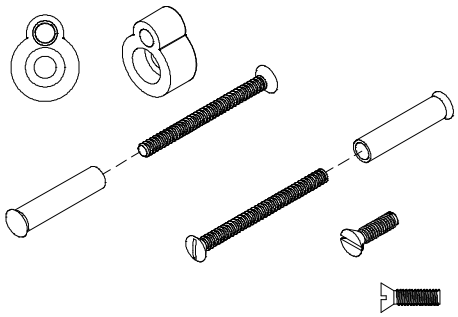	**BVT Sliding French Door Dummy Handle Offset Cams Kit** *Includes:* *2 – Offset cams* *2 – 15mm slotted screws* *2 – 45mm slotted screws* *2 – Non–slotted female bolts*	 European Pewter Satin Black	 10150191 10150192
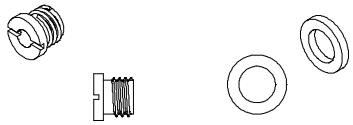	**BVT Sliding French Door Pull Mounting Fasteners and Gaskets (pair)**		10150197
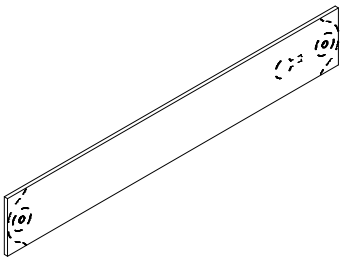	**BVT Sliding French Door Escutcheon Gasket**		10150194
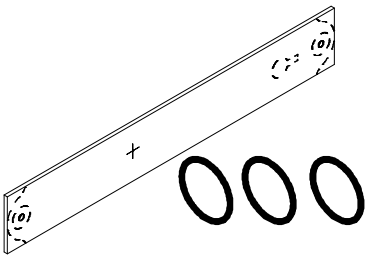	**BVT Swinging French Escutcheon Gasket Assembly**		10150117

PARTS

When ordering replacement parts specify:

1. profile number;
2. size – (call number or length);
3. finish.

ILLUSTRATION *NOT TO SCALE*	DESCRIPTION	Oper./ Color	PART NO.
	**NBLS Thru–Bolt Kit, 1 3/4″ Door** Configuration B Set interior slotted and exterior plate screws and stand off Exterior screw 5/8″, Interior screw 1 1/4″, Stand off 1 1/4″	Fin #70 Fin #71 Fin #72 Fin #82 Fin #80	10150121 10150122 10150123 10150124 10150229
	NBLS Thru–Bolt Kit, 2 1/4″ Door Configuration C Exterior 5/8″ screw, 1 1/4″ interior screw, 1 3/4″ length stand off	Fin #70 Fin #71 Fin #72 Fin #82 Fin #80	10150212 10150213 10150214 10150215 10150230
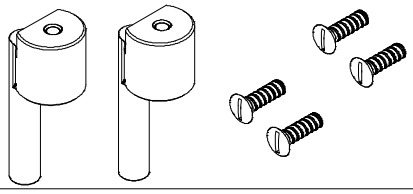	**NBLS Thru–Bolt Kit for Dummy Handle 06F Function, Sliding Doors** *Includes:* *4 – 5/8″ screws* *2 – Offset Cam*	Fin #70 Fin #71 Fin #72 Fin #82 Fin #80	10150216 10150217 10150218 10150219 10150231
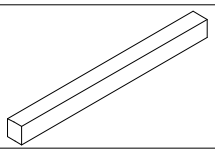	**NBLS 8mm Thru Spindle** For 1 3/4″ Door Spindle length 3 1/4″		10150125
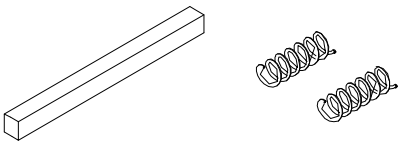	**NBLS 8mm Thru Spindle Assembly** For 2 1/4″ Door *Includes:* *1 – 3 1/4″ spindle* *2 – Springs*		10150220
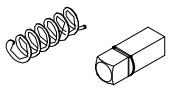	**NBLS 8mm Half Spindle Kit with E–clip and Spring for Inactive Multi–Point** 1 3/4″ Spindle = 1 5/16″ 1 3/4″ Door 2 1/4″ Spindle = 1 13/16″ 2 1/4″ Door		10150126 10150100
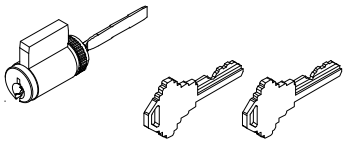	**NBLS Schlage C Cylinder with Tail Piece and 2 Keys** (P01700) 1 3/4″ Door (1 3/8″ tail piece) 2 1/4″ Door (1 7/8″ tail piece)		10150128 10150224
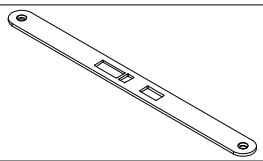	**NBLS Face Plate and Screws** (WFP10)	Fin #70 Fin #71 Fin #72 Fin #82 Fin #80	10150129 10150130 10150131 10150132 10150232
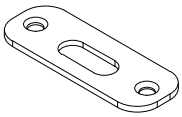	**NBLS Inswing Head and Sill Strike and Screws** (WIHS10)	Fin #70 Fin #71 Fin #72 Fin #82 Fin #80	10150133 10150134 10150135 10150136 10150233

PARTS

ILLUSTRATION *NOT TO SCALE*	DESCRIPTION	Oper./ Color	PART NO.
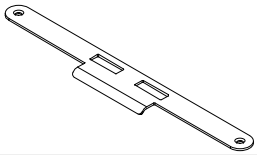	**NBLS Inswing Panel Strike and Screws** (WIPS10)	Fin #70 Fin #71 Fin #72 Fin #82 Fin #80	10150137 10150138 10150139 10150140 10150234
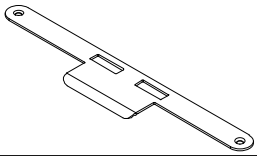	**NBLS Inswing Jamb Strike and Screws** (WIJS10)	Fin #70 Fin #71 Fin #72 Fin #82 Fin #80	10150141 10150142 10150143 10150144 10150235
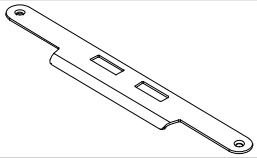	**NBLS Outswing Panel Strike and Screws** (WOPS10)	Fin #70 Fin #71 Fin #72 Fin #82 Fin #80	10150145 10150146 10150147 10150148 10150236
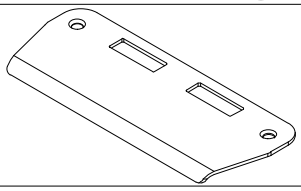	**NBLS Outswing Jamb Strike and Screws** (WOJS10)	Fin #70 Fin #71 Fin #72 Fin #82 Fin #80	10150149 10150150 10150151 10150152 10150237
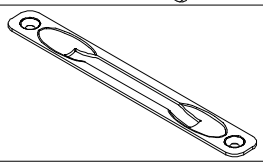	**NBLS Flush Bolt Cover** (WFBC10)	Fin #70 Fin #71 Fin #72 Fin #82 Fin #80	10150153 10150154 10150155 10150156 10150238
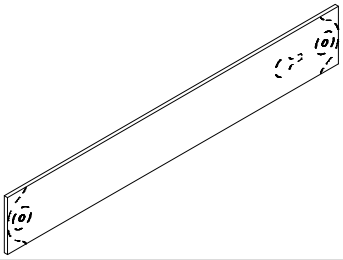	**NBLS Escutcheon Plate Gasket, Sliding French**		10150221
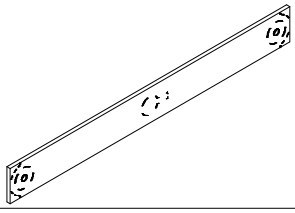	**NBLS Escutcheon Plate Gasket, Sliding Patio**		10150222
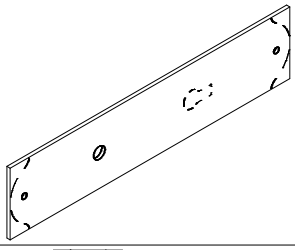	**NBLS Escutcheon Plate Gasket, Swinging French, 2.5″**		10150223
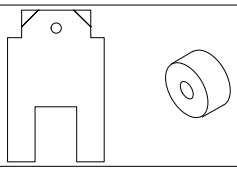	**NBLS Escutcheon Gasket Assembly** For 2″ Escutcheon		10150127

PARTS

ILLUSTRATION *NOT TO SCALE*	DESCRIPTION	Oper./ Color	PART NO.
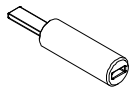	**Tail Piece Adaptor – Interior Shades** Sliding French Door		11800171
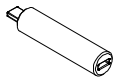	**Tail Piece Adaptor, Nobilus – Interior Shades** Sliding Patio Door		10148097
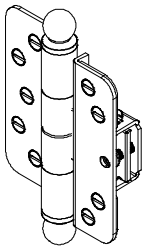	**NBLS Adjustable Hinge, Ball Tip** **1 3/4″ Swinging French Doors** **MHA4237.BT** *Includes:* *9 – #10 x 1″ fasteners* *1 – #10 x 2 1/2″ fastener*	LH Fin #70 Fin #71 Fin #72 Fin #80 Fin #82 RH Fin #70 Fin #71 Fin #72 Fin #80 Fin #82	 02102152 02102153 02102154 02102155 02102156 02102302 02102303 02102304 02102305 02102306
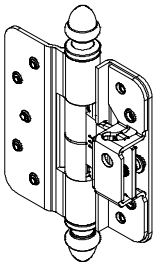	**NBLS Adjustable Hinge, Acorn Tip** **1 3/4″ Swinging French Doors** **MHA4237.AT** *Includes:* *9 – #10 x 1″ fasteners* *1 – #10 x 2 1/2″ fastener*	LH Fin #70 Fin #71 Fin #72 Fin #80 Fin #82 RH Fin #70 Fin #71 Fin #72 Fin #80 Fin #82	 02102157 02102158 02102159 02102160 02102161 02102307 02102308 02102309 02102310 02102311
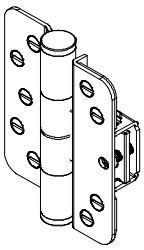 LH Inswing French Door Hinge Shown	**NBLS Adjustable Hinge, Button Tip** **1 3/4″ Swinging French Doors** **MHA4237.XT** *Includes:* *9 – #10 x 1″ fasteners* *1 – #10 x 2 1/2″ fastener*	LH Fin #70 Fin #71 Fin #72 Fin #80 Fin #82 RH Fin #70 Fin #71 Fin #72 Fin #80 Fin #82	 02102162 02102163 02102164 02102165 02102166 02102312 02102313 02102314 02102315 02102316

PARTS

ILLUSTRATION *NOT TO SCALE*	DESCRIPTION	Oper./ Color	PART NO.
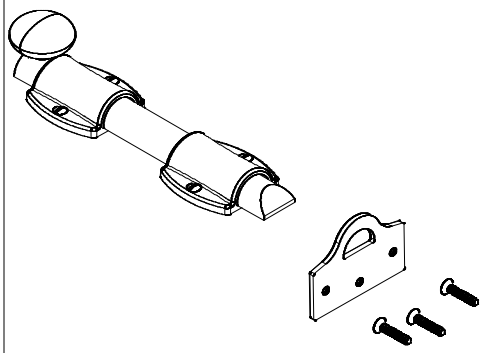	**NBLS Surface Bolt** **Optional, decorative and functional Head Jamb and/or Foot Bolt** Various lengths: SB10–24 = 24″ SB10–18 = 18″ SB10–12 = 12″ SB10–8 = 8″	24″ Fin #70 Fin #71 Fin #72 Fin #80 Fin #82 18″ Fin #70 Fin #71 Fin #72 Fin #80 Fin #82 12″ Fin #70 Fin #71 Fin #72 Fin #80 Fin #82 8″ Fin #70 Fin #71 Fin #72 Fin #80 Fin #82	 02102167 02102168 02102169 02102170 02102171 02102172 02102173 02102174 02102175 02102176 02102177 02102178 02102179 02102180 02102181 02102182 02102183 02102184 02102185 02102186

PARTS

When ordering replacement parts specify:

1. profile number;
2. size – (call number or length);
3. finish.

ILLUSTRATION *NOT TO SCALE*	DESCRIPTION	Oper./ Color	PART NO.
	#8 x 1″ Oval Head Wood Screw (P00210)	Fin #70 Fin #71 Fin #72 Fin #82	10150225 10150226 10150227 10150228
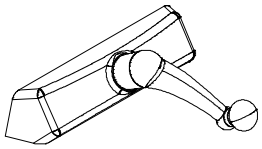	**NBLS Crank Handle and Cover, CM/AWN WC10** For obsolete Casemaster/Awning units (produced until June 28, 2010)	Fin #70 Fin #71 Fin #72 Fin #80 Fin #82	11900001 11900002 11900003 11900005 11900004
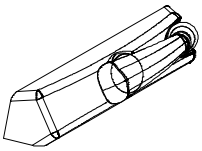	**NBLS Folding Handle and Cover, CM/AWN WC20** For obsolete Casemaster/Awning units (produced until June 28, 2010)	Fin #70 Fin #71 Fin #72 Fin #80 Fin #82	11900008 11900009 11900010 11900012 11900011
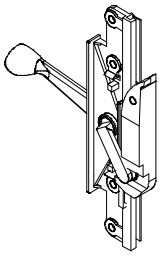	**NBLS Sequential Lock, Primary CM/AWN WL10** For obsolete Casemaster/Awning units (produced until June 28, 2010)	Fin #70 Fin #71 Fin #72 Fin #80 Fin #82	11900015 11900016 11900017 11900019 11900018
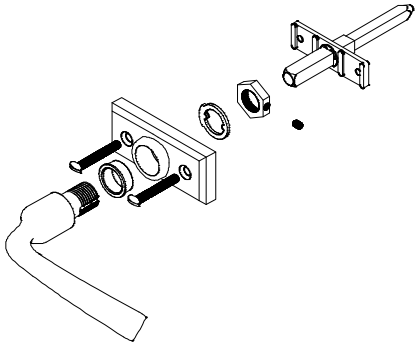	**NBLS Lock Handle, UFCA WF30.A1027.FL Ultimate French Casement (Crank Out)** Also used on the (obsolete) FCM produced until June 28, 2010 WF20.A1027.FL WF30 spindle length = 3.0″ WF20 spindle length = 3.6″	Fin #70 Fin #71 Fin #72 Fin #80 Fin #82	11900022 11900023 11900024 11900026 11900025
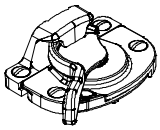	**NBLS Lock, Keeper, Screws Ultimate Double Hung WD10**	Fin #70 Fin #71 Fin #72 Fin #80 Fin #82	11900029 11900030 11900031 11900033 11900032
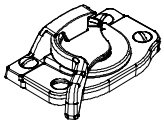	**NBLS Lock, Keeper, Screws Tilt Pac WD20**	Fin #70 Fin #71 Fin #72 Fin #80 Fin #82	11900036 11900037 11900038 11900040 11900039

PARTS

ILLUSTRATION *NOT TO SCALE*	DESCRIPTION	Oper./ Color	PART NO.
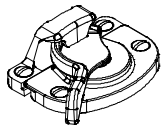	**NBLS Lock, Keeper, Screws** **Ultimate Double Hung Magnum** **WD130**	Fin #70 Fin #71 Fin #72 Fin #80 Fin #82	11900043 11900044 11900045 11900049 11900046
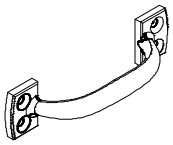	**NBLS Sash Lift** **4.25″** **WSL10**	Fin #70 Fin #71 Fin #72 Fin #80 Fin #82	11900050 11900051 11900052 11900054 11900053
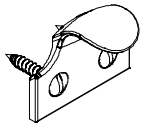	**NBLS Sash Lift, Finger** **WSL20**	Fin #70 Fin #71 Fin #72 Fin #80 Fin #82	11900057 11900058 11900059 11900061 11900060
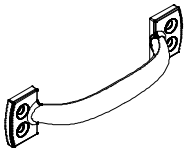	**NBLS Sash Lift** **5.5″** **WSL40**	Fin #70 Fin #71 Fin #72 Fin #80 Fin #82	11900064 11900065 11900066 11900068 11900067
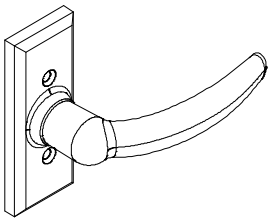	**NBLS Handle** **Magnum Tilt Turn/Hopper** **WT10.A1537W.FL**	Fin #70 Fin #71 Fin #72 Fin #80 Fin #82	11900071 11900072 11900073 11900075 11900074
LH shown 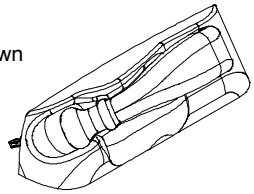	**NBLS Folding Handle/Cover** **Ultimate Casement** WC140L (LH) and WC140R (RH) Note: Awnings require LH handles and covers Casement operators under 20″ frame width use a dyad operator which requires an opposite handed cover. (Order a RH part number for a LH operator and vice versa).	LH Fin #70 Fin #71 Fin #72 Fin #80 Fin #82 RH Fin #70 Fin #71 Fin #72 Fin #80 Fin #82	 11900078 11900080 11900082 11900086 11900084 11900079 11900081 11900083 11900087 11900085

PARTS

ILLUSTRATION *NOT TO SCALE*	DESCRIPTION	Oper./ Color	PART NO.
LH shown 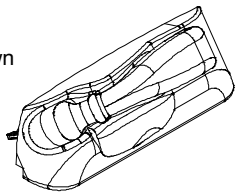	**NBLS Folding Handle/Cover** **Ultimate Replacement Casement** **WC141L (LH) and WC141R (RH)**	LH Fin #70 Fin #71 Fin #72 Fin #80 Fin #82 RH Fin #70 Fin #71 Fin #72 Fin #80 Fin #82	 11900090 11900092 11900094 11900098 11900096 11900091 11900093 11900095 11900099 11900097
RH UPCA window LH NBLS lever 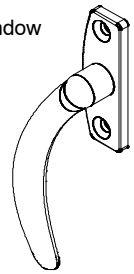	**NBLS Push Out Handle** **UPCA** **WL210** Part number handing indicates Casement window handing and not interior lever handing.	LH Fin #70 Fin #71 Fin #72 Fin #80 Fin #82 RH Fin #70 Fin #71 Fin #72 Fin #80 Fin #82	 11900127 11900129 11900131 11900135 11900133 11900128 11900130 11900132 11900136 11900134
	NBLS Push Out Dummy Handle **UPCA** **WL211**	LH Fin #70 Fin #71 Fin #72 Fin #80 Fin #82 RH Fin #70 Fin #71 Fin #72 Fin #80 Fin #82	 11900137 11900139 11900141 11900145 11900143 11900138 11900140 11900142 11900146 11900144
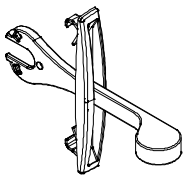	**NBLS Concealed Multi–Point Lock/Lever** **Ultimate Casement, Ultimate Replacement Casement** **WL180** Use special care when installing and removing	 Fin #70 Fin #71 Fin #72 Fin #80 Fin #82	 11900103 11900104 11900105 11900107 11900106

PARTS

When ordering replacement parts specify:

1. profile number;
2. size – (call number or length);
3. finish.

ILLUSTRATION *NOT TO SCALE*	DESCRIPTION	Color	PART NO.
	VV Thru Bolt Set for Long Escutcheon 1 3/4″ Door (40 mm) (X17 – Screws, ET/EP)	SN BS SS	10150161 10150162 10150163
	VV Thru Bolt Set for 2 1/4″ Door (70mm)	SN BS SS	10150198 10150199 10150200
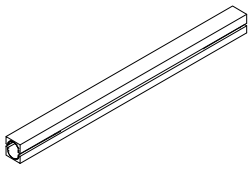	**Spindle Kit** For Valli & Valli Door *Includes:* *1 – 2 piece spindle* *2 – Set screws (X0204)* Set Screws (X0482 – SS)	zinc SS	18900392 18900393
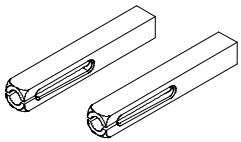	**VV 8mm Two Pieced Torqued Spindle (Pair)** (1 3/4″ Door – X0160– 2 1/4″ Length) (2 1/4″ Door – X0162– 2 7/8″ Length) 1 3/4″ Door 2 1/4″ Door		10150201 10150202
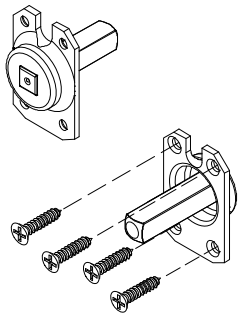	**VV 8mm, Surface Mounted Dummy and Screws** NEP 1 1/2″ Escutcheon (X262)		10150166
	VV 8mm, Surface Mounted Dummy and Screws NES 2″ Escutcheon (X014)		10150165
	**VV Escutcheon Plate Gasket** – 1 1/2″ Escutcheon NEP (X0348, 2–X0349) – 2″ Escutcheon NES (X0347, 2–X0349)	1 1/2″ 2″	10150171 10150172
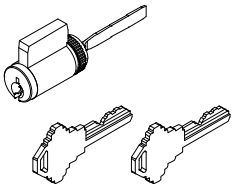	**VV Schlage C Keyed Cylinder with Tail Piece** – BS (C07 – Key/Knob 03D) – SN/SS (C07 – Key/Knob 26D) 1 3/4″ Door (2″ length tailpiece) 2 1/4″ Door (2 1/2″ length tailpiece)	BS SN/SS BS SN/SS	10150173 10150174 10150203 10150204

PARTS

ILLUSTRATION *NOT TO SCALE*	DESCRIPTION	Oper./ Color	PART NO.
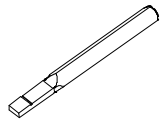	**VV Non–Keyed Tail Piece** 1 3/4″ and 2 1/4″ Doors X1118 1 3/4″ – 55mm 2 1/4″ – 85mm		10150205 02100348
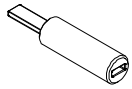	**Tail Piece Adaptor – Interior Shades** Sliding French Door		11800171
	**VV 9mm Length Set Screws and Allen Wrench (for lever set M6 thread)** (X0223/X0252, 9mm used with H5008, H5015, H321, and H330 lever)	BS SS	10150168 10150167
	**VV 6mm Length Set Screws and Allen Wrench (for lever set M6 thread)** (X0203/X0204, 6mm used with H192, H1003 lever, SS Thumbturn)	BS SS	10150169 10150206
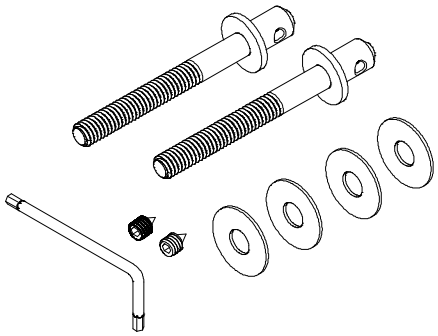	**VV Back–to–Back Pull Bolt Assy (X0504) 3 5/16″ (83mm) length for K354M, K350M** *Includes:* *4 – Small gaskets* *2 – Set screws* *1 – Allen wrench*	BS and SN	10150207
	VV Back–to–Back Pull Bolt Assy (X0509) 3 1/2″ (88mm) length for P5405M *Includes:* *4 – Small gaskets* *2 – Set screws* *1 – Allen wrench*	SS	10150208
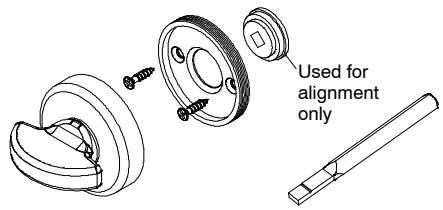	**VV Thumb Turn Assembly (105 RSP L/E M), Sliding French** *Includes:* *1 – X1118/X0587 tail piece threaded brass under rosette* *2 – 1/2″ screws* *1 – Nylon washer (used for alignment only)* *1 – 9mm set screws*	BS SN	10150209 10150210
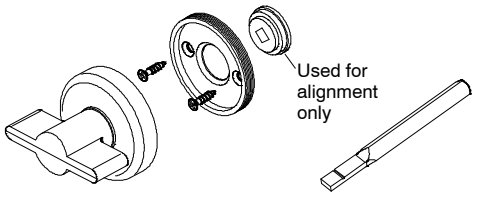	**VV Thumb Turn Assembly (105 RSS L/E M), Sliding French** *Includes:* *1 – X1118/X0587 tail piece threaded brass under rosette* *2 – 1/2″ screws* *1 – Nylon washer (used for alignment only)* *1 – 9mm set screws*	SS	10150211

PARTS

ILLUSTRATION *NOT TO SCALE*	DESCRIPTION	Color	PART NO.
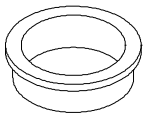	**BDW Press–In Bushing for Lever** 2192.849.00005 2193.849.00005	BK WH	02102333 02102334
	BDW Threaded Screw Post (.250) 6502.028.00195		02102335
	BDW Interior #8–32 x 1 3/4″ Ovalhead Machine Screw, Thru–bolt	VBZ ORBZ AN SN PVD BS PVD	02102337 02102338 02102339 02102340 02102336
	BDW Cylinder Bracket 11202.028.00005		02102341
	BDW Lever Set Screw 1327.013.00009		02102343
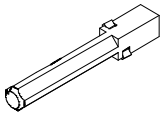	**BDW Half Active Spindle** 0535.028.00015 Inactive Panel Multi–Point (interior lever)		02102344
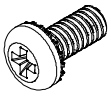	**BDW #12 Screw for Half Active Spindle** 1150.028.00009 Inactive Panel Multi–Point (interior lever)		02102345
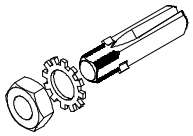	**BDW Fastener Packet** 5903.000.05105 Full dummy function. Inactive Multi–Point (Exterior) *Includes:* *1 – Half inactive spindle* *1 – Lockwasher for half inactive spindle* *1 – Hexnut for half inactive spindle*		02102346
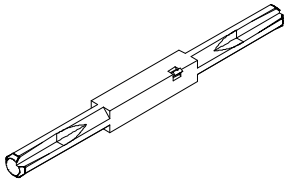	**BDW Active Spindle for 4.5″** 0504.028.00015 1 3/4″ and 2 1/4″ Doors		02102347
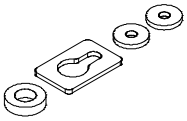	**BDW Gasket Packet** 5914.000.05102 *Includes:* *1 – Gasket for threaded post* *1 – Gasket for spindle* *1 – Gasket for key cylinder*		02102348
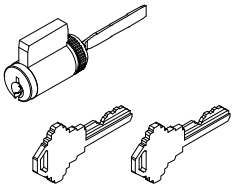	**BDW Schlage C Cylinder and Tailpiece** For 1 3/4 and 2 1/4 Doors	BS SC	02102395 02102396